CENTRAL AFRICAN COMMUNITY HEALTH PROFILE

SUMMARY OF KEY INEQUALITIES

This infographic highlights some of the key findings from the Central African Community Health Profile as a starting point to understanding the health and wellbeing needs of the Central African community.

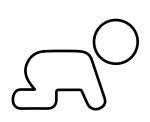
To learn more, read the full report.

DEFINING THE POPULATION



THIS PROFILE PRESENTS DATA FOR **POPULATIONS RESIDENT IN BIRMINGHAM** AND/OR ENGLAND THAT HAVE ORIGINS IN ANGOLA, BURUNDI, CAMEROON, CENTRAL AFRICAN REPUBLIC. CHAD, DRC, REPUBLIC OF THE CONGO. EQUATORIAL GUINEA. GABON. RWANDA, SÃO TOMÉ & PRÍNCIPE AND ZAMBIA

GETTING THE BEST START IN LIFE




INFANT MORTALITY RATES WERE MORE THAN DOUBLE AMONG MOTHERS BORN IN CENTRAL AFRICA compared with women born in the UK (2013)

MENTAL HEALTH & BALANCE



A BOLDER HEALTHIER BIRMINGHAM

HEALTHY & AFFORDABLE FOOD



CENTRAL AFRICAN MIGRANTS TO THE UK REPORTED AN INCREASED CONSUMPTION OF FAST FOOD

due to convenience, availability and an attempt to fit into a new society

LIVING, WORKING & LEARNING WELL



6.5% 30% **England & Wales** Central African Average

CENTRAL AFRICAN BORN PEOPLE LIVED IN AN OVERCROWDED HOUSE

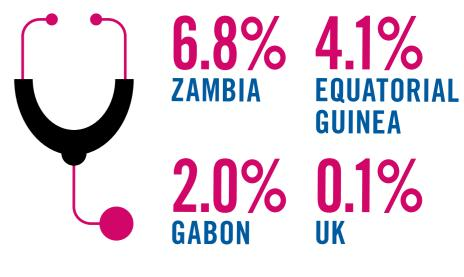
AGING & DYING WELL



LIFE EXPECTANCY AT BIRTH **IN CENTRAL AFRICAN COUNTRIES WAS LOWER**

(Central African Republic) than in the UK*

PROTECT & DETECT



RATES OF HIV WERE HIGHER IN ALL CENTRAL AFRICAN COUNTRIES COMPARED WITH THE UK*

CONTRIBUTING TO A GREEN & SUSTAINABLE FUTURE



CENTRAL AFRICANS IN BIRMINGHAM TYPICALLY LIVED IN AREAS OF THE CITY WITH LOW LEVELS OF ENVIRONMENTAL JUSTICE including: Ladywood, Newtown, Soho & Jewellery Quarter and Nechells (0.42)

WE WANT TO HEAR FROM YOU Please share your feedback on this report and personal experiences by emailing CommunitiesTeam@birmingham.gov.uk

*Disclaimer: This report relied largely on international findings which may not accurately reflect Central African's experiences of health and wellbeing needs in the UK.

